## Presentation, description

### Lexium Controller motion controllers Software solution



V01.00. Read Par

Edit Par

r of Axis: 1

e: FALSE

Error Msg

Example of configuration with the application template

Write Par

Save Par

**Configuration Mode** 

Upload Dow

Editor

Auto

Config

ror Reset

The Lexium Controller range offers two levels of application implementation: Easy Motion mode for configuration and Motion Pro mode for configuration and programming.

Easy Motion mode is intended for applications in which the Lexium Controller motion controller handles the positioning functions, while a third-party device, such as a PLC, controls the machine automation functions. This mode is available with Lexium 05A servo drive.

Motion Pro mode is intended for applications in which the Lexium Controller motion controller handles both the motion control functions and the automation functions.

### **Easy Motion mode**

### Presentation

Supplied preinstalled in Lexium Controller motion controllers, the application template associated with the Easy Motion software is an ergonomic tool which allows:

- Rapid configuration of axes
- Implementation of the first movements in manual mode (JOG+/-)
- Creation of a Motion task table
- Control of execution of this table in automatic mode
- Diagnostics of the motion controller and of the different axes
- Backup and recovery of the machine parameters.

This tool optimizes debugging times, whether it involves a new installation, a prototype or on-site set-up.

### Configuration Configuration of axes

Configuration involves defining the physical parameters of the axis:

Configuration involves defining the physical parameters of the axis
 Rotary or linear axis

- Maximum and minimum limits
- User units
- Principal parameters of the Lexium 05A servo drive

#### Manual control

One control panel per axis enables the first movements to be implemented manually, so that the mechanical constraints of the machine can be identified very quickly.

The available functions are:

- Validation drive variables
- Speed control
- Position control
- JOG+/JOG-
- Homing
- Creation of position registers via the teach function.

|                        |                |                 |                |           |       | -         | -        | -   |
|------------------------|----------------|-----------------|----------------|-----------|-------|-----------|----------|-----|
| Activate               | Jog -          | Jog+            | MoveRel        | MoveAbs   | MoveV | el Stop   | Power    | On  |
|                        | Select         | Select          | Select         |           |       | Homing    | SetP     | os  |
| 1 - 2 - 1 - 2          |                |                 |                |           |       | Comment   | Position | 17  |
| Teach                  |                |                 |                | 211       | 1     | Low pos.  | 148      |     |
|                        |                |                 |                | 1         | 2     |           | 366.4    |     |
| Editor                 |                |                 |                |           | 3     | High pos. | 920.2    |     |
|                        | Pos: 9979.600  | Pos: 19614.602  | Pos: 13380.00  | 11        | 4     |           | 0        |     |
| Auto                   | Vel: 200.0     | Vel: 500.0      | Vel: 1000.0    | _         | 5     |           | 0        | -88 |
|                        |                |                 |                | -         | 0     |           | 0        | -11 |
| Manual                 | ontinuous_moti | o ontinuous_mot | io ontinuous_m | otto      | 8     |           | 0        | -11 |
|                        | No Error       | No Error        | No Error       |           | 9     |           | 0        | 18  |
| -                      | Select         |                 |                |           | 1     | )         | 0        |     |
| Config                 | Select         |                 |                | Enter     | 1     |           | 0        |     |
| _                      |                | Pos: 10         | 0              |           | 1     | 2         | 0        |     |
| Error                  |                | Vel: 100        | 0              | Delete L  | ine 1 |           | 0        |     |
|                        |                |                 |                | Deleter   | 14    |           | 0        |     |
|                        | Virt Axis      | Acc: 10         | 00             |           | 1     |           | 0        | 48  |
|                        | Pes: 0.000     | Dec: 10         | 00             | Insert Li |       |           | 0        | -11 |
| Section and the second |                | Dir: 1          |                | 1         |       | 0         | -12      |     |
| MainsCont              | Vel: 0.0       | Dir: 1          | Delete L       | ist 1     |       | 0         | -11      |     |
|                        | power off      |                 |                |           | 2     |           | 0        | ۰.  |

Manual control mode

### Lexium Controller motion controllers Software solution

 Motion Task Editor
 vol.00.00

 Get MTList
 Save MTList
 Ood MTList

 1
 efferences
 0
 0
 1
 0
 0
 1
 0
 0
 1
 0
 0
 0
 0
 0
 0
 0
 0
 0
 0
 0
 0
 0
 0
 0
 0
 0
 0
 0
 0
 0
 0
 0
 0
 0
 0
 0
 0
 0
 0
 0
 0
 0
 0
 0
 0
 0
 0
 0
 0
 0
 0
 0
 0
 0
 0
 0
 0
 0
 0
 0
 0
 0
 0
 0
 0
 0
 0
 0
 0
 0
 0
 0
 0
 0
 0
 0
 0
 0
 0
 0
 0
 0
 0
 0
 0
 0
 0
 0
 0
 0
 0
 0
 0
 0
 0</t

Motion Task Editor

### Motion Task Editor

The Motion Task editor allows you to define a motion task table and configure each task.

These functions conform to the PLCopen standard.

The principal configurable functions are as follows:

- Single-axis:
- Absolute positioning
- Relative positioning
- Additive positioning
- □ Homing
- Speed control
- Multi-axis:
- □ Cam profile
- □ Phasing
- □ Electronic gearing
- For the application function blocks:
- Flying shear
- □ Rotary knife
- □ Grouping/ungrouping
- Clamping with torque control

In addition, logical functions (waiting for conditions, time delay etc.) allow you to create a complete positioning sequence.

#### Automatic control

Automatic control mode allows execution of Motion Task table.

This step ensures debugging of program sequences and parameters.

Thanks to the control panel, it is possible:

- To visualize the behaviour of all the axes
- To control the execution of the function table (stop, pre-positioning etc.).

#### **Complementary functions**

- Configuration in Easy Motion mode also allows:
- Editing of cam profiles (8 profiles of 16 points of type XYVA)
- Backup and recovery:
- □ of the machine parameters (configuration of axes, positioning function table) □ of the complete configuration of the Lexium 05A, to reduce the time taken to replace a device
- □ of the Motion Task table
- Access to on-line help

| Auton                | nati                   | c O      | per                             | atio       | n Mode                          | 1        | /00.01.00 |          |         |          |
|----------------------|------------------------|----------|---------------------------------|------------|---------------------------------|----------|-----------|----------|---------|----------|
| Activate             | Start                  |          | Step                            |            | Reset                           | Start    | Step: 1   |          |         | CycleTi  |
|                      |                        |          |                                 |            | •                               |          |           |          |         |          |
| Editor Post 16676.93 |                        | 6676.932 | Pos: 0.000<br>Vel: 0.0<br>eSTOP |            | Pos: 0.000<br>Vel: 0.0<br>eSTOP | 1        | 4         |          |         |          |
| _                    | Vel: 100.0<br>eMoveRel |          |                                 |            |                                 |          | (6        |          |         |          |
| Auto                 |                        |          |                                 |            |                                 | 1        | 6         |          |         |          |
|                      | liscrete_motion powe   |          | wer_off                         | power_off  | 1                               | a        | 0         |          |         |          |
| Manual               | No                     | Error    | No                              | Error      | No Error                        | 1        | (8        |          |         |          |
|                      | Step                   | CM       |                                 | Axis       | P1 Name                         | P1 Value | P2 Name   | P2 Value | P3 Name | P4 Value |
| Config               | 1                      | ePowe    | rOn                             | 1          |                                 | 0        |           | 0        |         | 0        |
|                      | 2                      | eMove    | Rel                             | 1          | Dist                            | 5000     | Vel       | 100      | Acc     | 1000     |
| Error                | 3                      | eWait    | Nús                             | 1          |                                 | 0        |           | 0        |         | 0        |
|                      | 4                      | eMove    | Abs                             | 1          | Pos                             | 200      | Vel       | 100      | Acc     | 1000     |
|                      | 5                      | eNoC     | MD                              | 0          |                                 | 0        |           | 0        |         | 0        |
|                      | 6                      | eNoC     | MD                              | 0          |                                 | 0        |           | 0        |         | 0        |
|                      | 7                      | eNoC     | MD                              | 0          |                                 | 0        |           | 0        |         | 0        |
| MainsCont            | 8                      | B eNoCMD |                                 | 0          |                                 | 0        |           | 0        |         | 0        |
|                      | 9                      | eNoC     | MD                              | 0          |                                 | 0        |           | 0        |         | 0        |
| Error Reset          | 10                     | eNoC     | MD                              | 0          |                                 | 0        |           | 0        |         | 0        |
|                      | Errorld: 0             |          |                                 | Error Msg: |                                 |          |           |          |         |          |

Automatic control mode

## Lexium Controller motion controllers

Software solution



### **Motion Pro mode**

Presentation

Motion Pro mode provides a graphical development environment for configuring, programming and managing motion controller applications.

It relies on a standard interface, CoDeSys®, offering the convenience of the familiar Windows® environment: windows, toolbars, pop-up menus, contextual help etc. As in Easy Motion mode, the application template can be used to configure the positioning functions. The automation functions are then added in the program organization units (POU).

In this way, Motion Pro allows you to create an application perfectly adapted to your needs.

### Programming in Motion Pro

#### Creating a project

The application is structured using function modules, function blocks or programs. An ergonomic browser gives you an overall view of the different components of the application.

#### Configuration

The Motion Pro software allows you to configure:

- I/O (discrete, capture or event-triggered)
- Tasks (master, auxiliary or event-triggered)
- Networks (Modbus TCP)
- Fieldbuses (PROFIBUS DP or Device Net)
- A CANopen machine bus and CANopen Motionbus

### Programming conforming to standard IEC 61131

The Motion Pro software offers six programming languages of which two are text languages and four are graphical languages.

The text languages are:

- □ IL: Instruction List
- □ ST: Structured Text language
- The graphical languages include:
- □ LD: Ladder Diagram (FBD reversible)
- □ FBD: Function Block Diagram (LD reversible)
- □ SFC: Sequential Function Chart (Grafcet)
- □ CFC: Continuous Function Chart

### Multitask structure

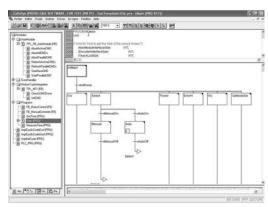
The master task, which controls the synchronization of axes, is sequenced from 1 to 8 ms. This cycle time is linked to the number of configured drives to be synchronized. One auxiliary, non-priority task can be configured to process the automation functions.

To be able to manage reflex actions in response to external events, it is also possible to configure two event-triggered tasks.

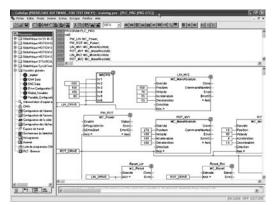
#### Library manager

The library manager lists all the libraries integrated into the project.

- Standard library The main functions are as follows:
- □ Processing on character string
- □ Time delay
- □ Counting
- □ Bistable
- □ Data type conversion
- Mathematical calculation functions
- □ System

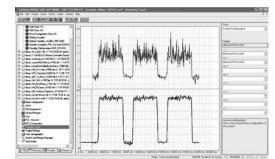


Example of sequential function chart (Grafcet)

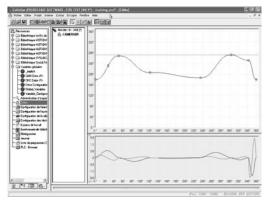


### Lexium Controller motion controllers Software solution

PLC open No. 0000 21.06.2001 FB: 25 of 25 motion control



Example of trace recording



Example of cam profile

### Library manager (continued)

Motion library

This library is based on the 3S SoftMotion function library and conforms to the PLCopen standard.

It is composed of administrative function blocks (read/write parameters, statuses etc.) and single-axis and multi-axis function blocks.

The main functions are as follows:

- □ "Power On", stop, reset
- □ Absolute, relative or additive positioning
- □ Continuous positioning (reaching position at a predetermined speed)
- □ Velocity control
- □ Velocity profile
- □ Position profile
- □ Cam profile
- □ Electronic gearing
- □ Phasing
- Programmable cam switch
- □ Linear or circular interpolation

This library also includes application function blocks:

- □ Flying shear
- □ Rotary knife
- □ Grouping/ungrouping
- □ Clamping with torque control

See pages 61725-EN/8 and 61725-EN/9.

User library

With Motion Pro software, it is very easy to create your own function blocks (user library) so as to reduce programming time.

Creating a user library simplifies the standardization and reuse of programs and also allows you to protect your know-how.

#### **Debugging tools**

- Motion Pro software offers tools to help the user debug his applications, including:
- Dynamic animation of program blocks
- Breakpoints which allow you to run the program step by step
- Display screens:
- Direct access to the variables of the Lexium Controller motion controller
- □ Command buttons
- Usualization of dynamic values
- Animation of diagrams

#### Trace recording

In trace recording, the sequence of variable values is logged during a particular period.

The values are written into a ring memory (trace buffer). When the memory is full, the oldest values are overwritten. It is possible to record a maximum of 20 variables, each with up to 500 values, at the same time.

#### Cam profile editor

Two graphic editors are incorporated into the programming interface of the Motion Pro software:

- A cam profile editor
- An interpolation profile editor

These editors allow you to create, back up and restore profiles.

61725-EN.indd

# **Lexium Controller** motion controllers Software solution

| Comparative table of funct                     |                             |                     |                 |                                    |
|--|-----------------------------|---------------------|-----------------|------------------------------------|
| Functions                                      | Graphic display<br>terminal | Easy Motion<br>mode | Motion Pro mode |                                    |
|  | With application te         | mplate              |                 | Without<br>application<br>template |
|  | For Lexium 05A              |                     |                 | For Lexium 15                      |
| Configuration of axes and drives               |                             |                     |                 |                                    |
| <b>N</b> echanical parameters                  |                             |                     |                 |                                    |
| Jser units                                     |                             |                     |                 |                                    |
| Configuration of master encoder                |                             |                     |                 |                                    |
| Prive parameters                               |                             |                     |                 |                                    |
| lanual mode functionalities                    |                             |                     |                 |                                    |
| Power On/Off                                   |                             |                     |                 |                                    |
| OG+/JOG-                                       |                             |                     |                 |                                    |
| Absolute or relative positioning               |                             |                     |                 |                                    |
| /elocity reference                             |                             |                     |                 |                                    |
| Position teaching                              |                             |                     |                 |                                    |
| et position                                    |                             |                     |                 |                                    |
| loming   |                             |                     |                 |                                    |
| Automatic mode functionalities                 |                             |                     |                 |                                    |
| execution of motion task table                 |                             |                     |                 |                                    |
| re-positioning of motion task table            |                             |                     |                 |                                    |
| liagnostics                                    |                             |                     |                 |                                    |
| lotion functions                               |                             |                     |                 |                                    |
| Configuration                                  |                             |                     |                 |                                    |
| Configuration of motion task table             |                             |                     |                 |                                    |
| Status of motion task table                    |                             |                     |                 |                                    |
| Backup and restore motion task table           |                             |                     |                 |                                    |
| Programming conforming to<br>tandard IEC 61131 |                             |                     |                 |                                    |
| Cam profile functionalities                    |                             |                     |                 |                                    |
| reation of "CAM" function                      |                             |                     |                 |                                    |
| am profile editor                              |                             |                     |                 |                                    |
| YVA profiles                                   |                             |                     |                 |                                    |
| quidistant point profiles                      |                             |                     |                 |                                    |
| lumber of cam profiles                         |                             |                     |                 |                                    |
| Programmable cam switch                        |                             |                     |                 |                                    |
| Function accessible                            | Function r                  | ot accessible       | Not applica     | able                               |

6

# **Lexium Controller** motion controllers Software solution

| Comparative table of functi   |                             |                     |                 |                                    |
|---|-----------------------------|---------------------|-----------------|------------------------------------|
| Functions   | Graphic display<br>terminal | Easy Motion<br>mode | Motion Pro mode |                                    |
|   | With application ter        | mplate              |                 | Without<br>application<br>template |
|   | For Lexium 05A              |                     |                 | For Lexium 15                      |
| /O functionalities  |                             |                     |                 |                                    |
| nput forcing and display  |                             |                     |                 |                                    |
| Output forcing and display  | _                           |                     |                 |                                    |
| ogical functions and combinations   |                             |                     |                 |                                    |
| Dedicated output: power control   |                             |                     |                 |                                    |
| Position capture<br>by Touch Probe input)   |                             |                     |                 |                                    |
| Distance measurement<br>(by Touch Probe input)  |                             |                     |                 |                                    |
| Event-triggered tasks   |                             |                     |                 |                                    |
| Up/Downloading  |                             |                     |                 |                                    |
| Applications (data and program)   |                             |                     |                 |                                    |
| Table of motion tasks   |                             |                     |                 |                                    |
| Configuration of drives   |                             |                     |                 |                                    |
| Programming of logical functions<br>conforming to standard IEC 61131                    |                             |                     |                 |                                    |
| Programming of motion control<br>functions conforming<br>o standard IEC 61131           |                             |                     |                 |                                    |
| Programming of linear and circular<br>Interpolation function blocks<br>In 2½ dimensions |                             |                     |                 |                                    |
| CANopen machine bus   |                             |                     |                 |                                    |
| Configuration of slave devices  |                             |                     |                 |                                    |
| Configuration of Lexium Controller  | r motion controller         |                     |                 |                                    |
| P address   |                             |                     |                 |                                    |
| Modbus bus address  |                             |                     |                 |                                    |
| Profibus DP/DeviceNet bus addresses<br>(via terminal with 8 microswitches)              |                             |                     |                 |                                    |
| RUN/STOP Lexium Controller  |                             |                     |                 |                                    |
| Configurable automatic "RUN" mode<br>(default: no)                                      |                             |                     |                 |                                    |
| Jser management   |                             |                     |                 |                                    |
| Password creation   |                             |                     |                 |                                    |
| Access limited by password  |                             |                     |                 |                                    |
| Function accessible   |                             | ot accessible       | Not applic      |                                    |

## Lexium Controller motion controllers

Software solution

## Application function block library Presentation

This library is a function library developed specifically by Schneider Electric.

It contains application functions currently encountered in applications used in the fields of:

- Assembly
- Material handling
- Cutting to length

Each function block comprises a large number of mechanical and application variants.

The use of function blocks:

- Saves programming time
- Saves set-up time
- Makes reading easier

The function blocks available in the library are:

- Flying shear
- Rotary knife
- Grouping/ungrouping
- Clamping with torque control

### "Flying shear" function block

This function block optimises the production performance of machines. It enables an operation to be performed on a product without stopping the flow.

The "Flying shear" function block guarantees synchronisation of two linear axes, the master axis conveying the product and the slave axis performing the operation. Once the operation is finished, the slave axis returns to its home position and is resynchronised for the next operation.

This function block is suitable for such diverse applications as:

- Cutting (thick or hard products)
- Gluing
- Inspection
- Assembly

**•** ...

To meet a wide range of applications, the "Flying shear" function block incorporates numerous mechanical and functional variants:

- Continuous or discontinuous flow
- With or without mark detection
- With or without tolerance window on mark detection
- Dynamic length modification
- Immediate cutting
- Master/slave coefficient

### Lexium Controller motion controllers Software solution

#### "Rotary knife" function block

Like "Flying shear" function block, this function block optimizes the production performance of machines. It enables an operation to be performed on a product without stopping the flow.

It guarantees synchronization of a linear master axis conveying the product and of a rotary slave axis performing the operation. Once the operation is finished, the slave axis carries on turning to its home position before being resynchronized for the next operation.

This function block is suitable for such diverse applications as:

- Cutting (fine products, flexible products etc.)
- Printing of motifs
- Marking
- **■** ...

To meet a wide range of applications, the "Rotary knife" function block incorporates numerous mechanical and functional variants:

- Continuous or discontinuous flow
- With or without mark detection
- With or without tolerance window on mark detection
- Dynamic length modification
- Immediate cutting
- Master/slave coefficient

### "Grouping/ungrouping" function block

The "Grouping/Ungrouping" function is very widely used in manufacturing and the handling sector.

It synchronizes several linear axes so that products can be sorted and grouped on a conveyor, with defined spacing between products/groups.

The function is suitable for applications requiring handling:

- Of products of different sizes
- Of fragile products
- With low acceleration/deceleration to avoid products sliding on the conveyor.

To meet a wide range of applications, the "Grouping/ungrouping" function block takes account of numerous mechanical and functional variants:

- Different groups of products possible
- Fixed or variable spacing between groups and products

Number and type of conveyors that can be adapted to the application requirements

### "Clamping" function block

This function block provides automatic tightening of a part with torque control to avoid marking the part.

The logical sequence is carried out in three steps:

- Rapid approach
- Tightening
- Rapid release

This function block is suitable for such diverse applications as:

- Shoeing/welding
- Machine tool chucking
- Inspection
- Assembly/shrink fitting
- ...

To meet a wide range of applications, the "Clamping" function block incorporates numerous mechanical and functional variants:

- Automatic measurement of approach distance
- With or without teach function